



MORNING MANTRA

BULLS

BEARS

TOAL S CALLING

Daily Derivatives & Market Report

June 26, 2025

MARKET COMMENTARY



Indian equity benchmarks remained cheerful for third straight session on Wednesday, with both the Nifty and Sensex closing over 1 percent gains following a strong rally in Banking stocks amid the monthly F&O expiry. Markets made a positive start and maintained upward momentum throughout the day, amid easing geopolitical tensions. Besides, traders shift their focus toward the upcoming U.S. trade tariff deadline on July 9.

Some of the important factors in today's trade:

Icra retains India's GDP growth forecast for FY26 at 6.2%: Sentiments remained upbeat as rating agency Icra retained India's Gross Domestic Product (GDP) growth forecast for fiscal 2025-26 (FY2026) at 6.2 per cent, assuming well-distributed monsoons and crude oil prices averaging around \$70/barrel.

Govt disburses Rs 21,534 crore under PLI schemes for 12 sectors: Some support came as the commerce and industry ministry said the government has disbursed Rs 21,534 crore under its Production-Linked Incentive (PLI) scheme for 12 sectors.

India's economic activities resilient amidst global uncertainties: Traders took note of an article in the Reserve Bank of Indian (RBI) June Bulletin stating that amid global uncertainties, various high-frequency indicators for May 2025 point towards resilient economic activity in India across the industrial and services sectors.

Global front: European markets were trading in green, despite worries over Fed independence and anxiety ahead of the impending deadline for U.S. President Trump's tariff deferrals. Asian markets ended mixed after reports that U.S. President Donald Trump was considering replacing Federal Reserve Chair Jerome Powell as early as September or October.

MARKET SELFIE





MARKET SUMMARY

Domestic Indices	Close	Points	% Change
SENSEX	83755.87	1000.36	1.21
NIFTY	25549.00	304.25	1.21
MIDCAP	46362.77	256.32	0.56
SMLCAP	53960.57	63.32	0.12
BSEFMC	20263.90	123.49	0.61
HEALTHCARE	43714.35	122.95	0.28
AUTO	53596.70	273.01	0.51
POWER	6851.29	76.84	1.13
REALTY	7832.38	-82.19	-1.04
BSE IT	38152.71	-51.64	-0.14
BANKEX	64305.68	606.88	0.95
OIL GAS	27585.87	508.28	1.88
METAL	31732.29	708.63	2.28
INDIA VIX	12.59	-0.37	-2.85

ADVANCE - DECLINE

Index	Advance	Decline	Unchanged
NSE	1471	1396	108
BSE	2043	1961	149

MARKET TURNOVER (₹ in Crs)

Segment	Current	Previous	Net %
BSE CASH	6822	6401	7
NSE CASH	118579	101658	17
NSE F&O	413675	383798	8

KEY INDICES RATIOS

INDEX	P/E	P/B	Dividend Yield
NIFTY	22.96	3.72	1.10
SENSEX	23.98	4.46	0.95

KEY NUMBERS TRACKER





FII - DII ACTIVITY IN CASH SEGMENT (₹ in Crs)

FII-DII*	Buy	Sell	Net
DII	13647	14068	(421)
FII	31561	18868	12693

Note: FPI & DII Figures are provisional

FII ACTIVITY IN DERIVATIVES SEGMENT (₹ in Crs)

FII	Buy	Sell	Net
Ind. Futures	13044.43	8237.76	4807
Ind. Options	5922656.53	5890383.02	32274
Stk. Futures	55010.40	51843.49	3167
Stk. Options	60062.21	55570.61	4492

PUT-CALL RATIO

Index	Current	Previous
NIFTY	1.30	1.11
BANK NIFTY	1.05	0.99

DOLLAR INDEX

Dollar Index	Current	Previous	% Change
DXY	97.11	97.68	-0.58

10-YEARS G-SEC YIELD

Country	Current	Previous	% Change
INDIA	6.274	6.288	-0.14
USA	4.263	4.310	-0.63

KEY COMMODITIES TRACKER (in \$)

Commodity	Current	Change Points	% Change
Gold	3331.90	-6.80	-0.20
Silver	36.67	0.35	0.95
Crude-Oil	65.80	0.90	1.35
Brent-Crude	68.42	0.82	1.21

CURRENCY FUTURES & INDEX TRENDS TRACKER





CURRENCY FUTURES

Expiry	Close	Change Points	% Change
26 JUNE-25 USD-INR	85.86	-0.36	-0.41
26 JUNE-25 EUR-INR	100.68	0.42	0.41
26 JUNE-25 GBP-INR	117.80	0.43	0.36
26 JUNE-25 JPY- INR	59.90	1.63	2.81

INDICES - SUPPORT-RESISTANCE-PIVOT LEVELS

Index	Close	S2	S 1	Pivot	R1	R2
NIFTY	25549	25153	25351	25458	25656	25763
SENSEX	83756	82466	83111	83461	84107	84457
NIFTY FUTURES	25551	25171	25361	25462	25653	25754
BANK NIFTY	57207	56304	56756	57010	57461	57715
CNX IT	38996	38610	38803	38953	39146	39296
CNX MIDCAP	59227	58553	58890	59073	59410	59592
CNX SMALLCAP	18806	18626	18716	18770	18860	18913
INDIA VIX	12.59	12.00	12.30	12.81	13.11	13.62

INDEX TREND ANALYSIS

Index	Daily	Weekly	Monthly
NIFTY	Buy	Buy	Buy
SENSEX	Buy	Buy	Buy
NIFTY FUTURES	Buy	Buy	Buy
BANK NIFTY	Buy	Buy	Buy
CNX IT	Buy	Neutral	Neutral
CNX MIDCAP	Buy	Buy	Buy
CNX SMALLCAP	Buy	Buy	Buy
INDIA VIX	Sell	Sell	Neutral

SECURITIES BAN IN F&O TRADES FOR 27-06-2025



NIFTY

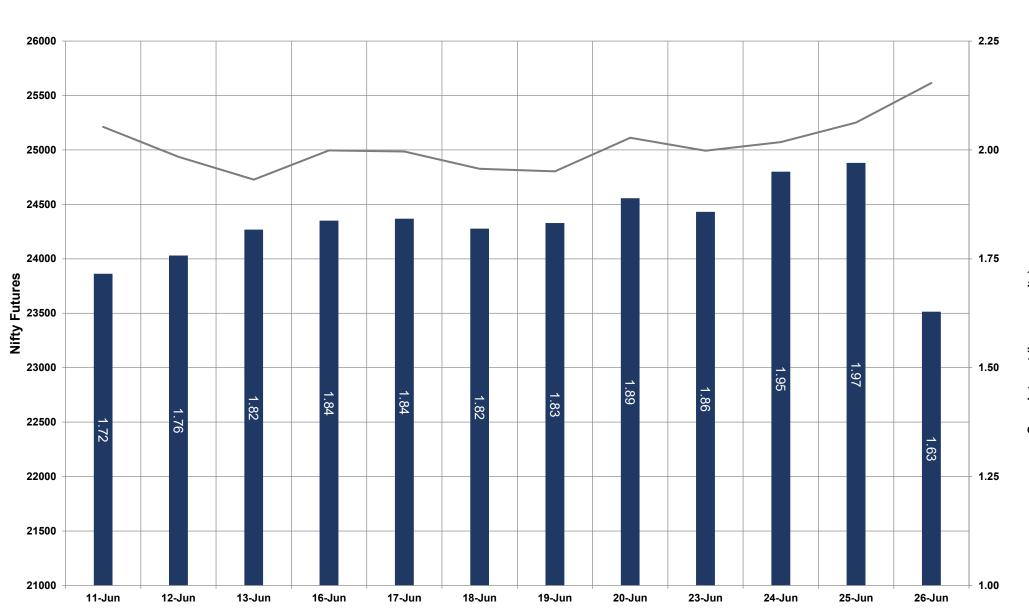


- Nifty Cash = 25549.00 (1.21%)
- Resistance levels = 25620 and 25800
- Support levels = 25200 and 25080

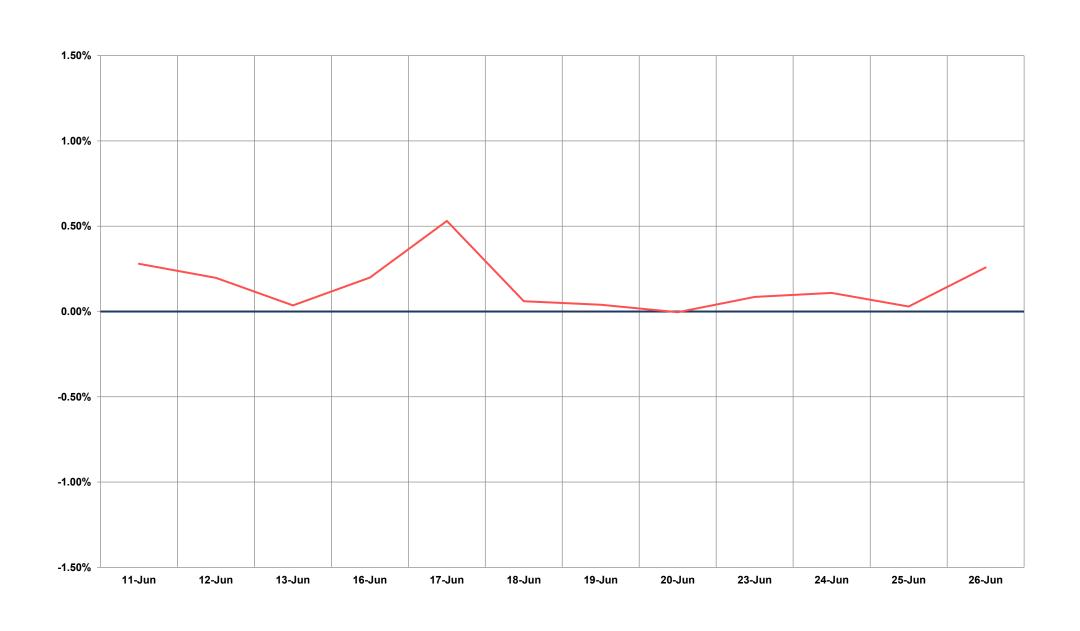




NIFTY FUTURES



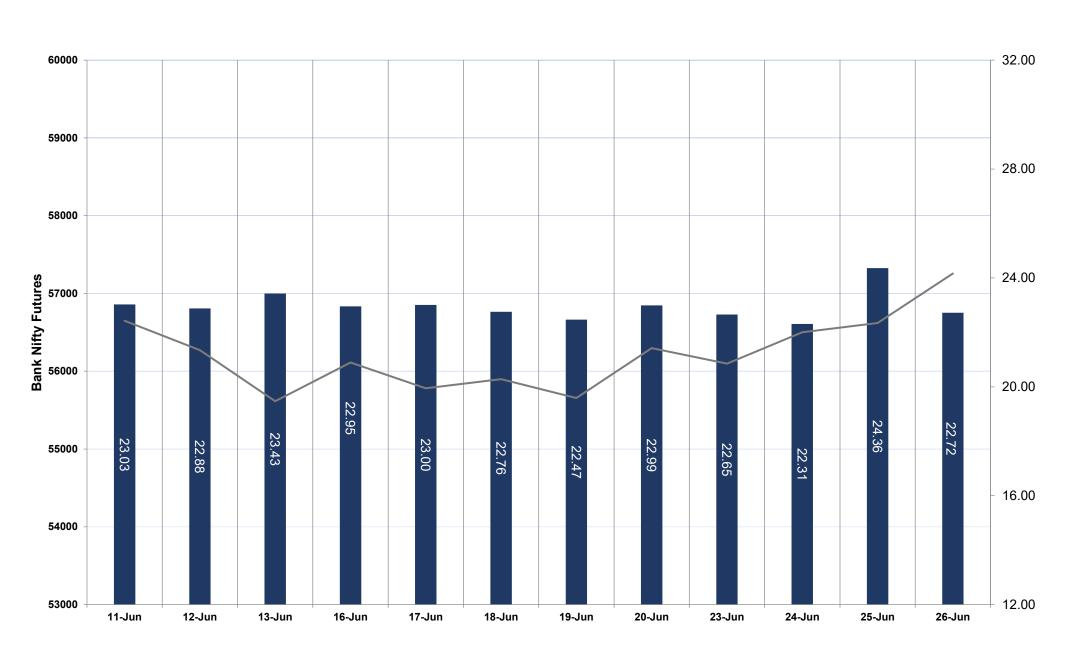
SPREAD: FUTURE & SPOT



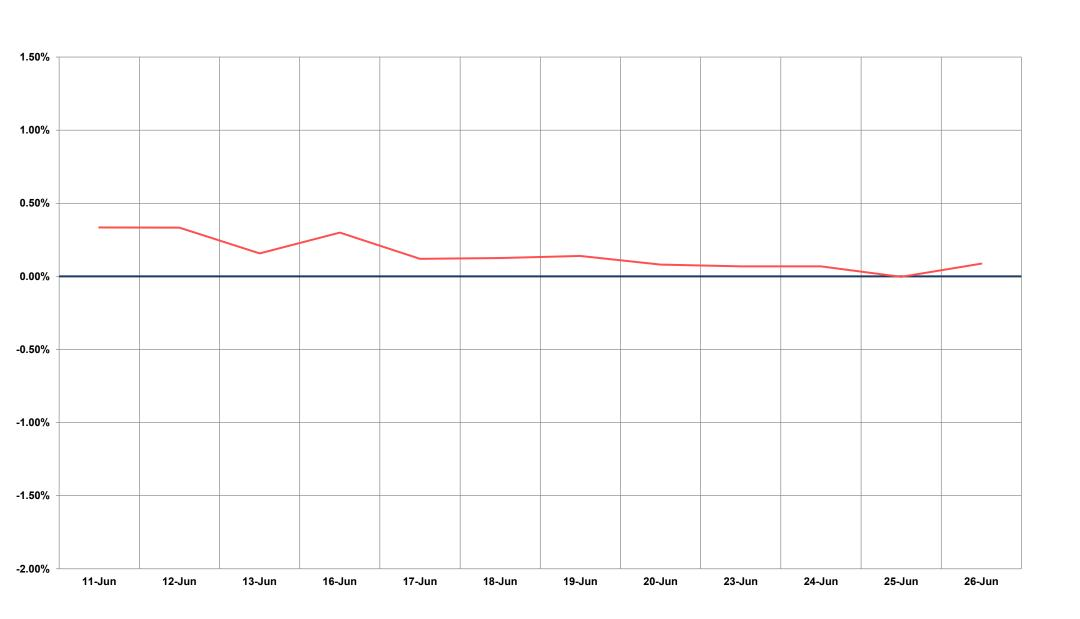




BANK NIFTY FUTURES



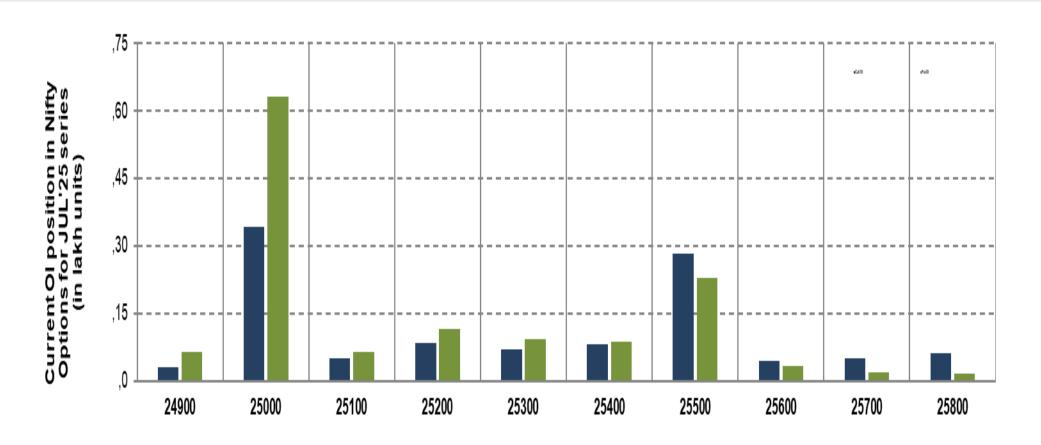
SPREAD: FUTURE & SPOT

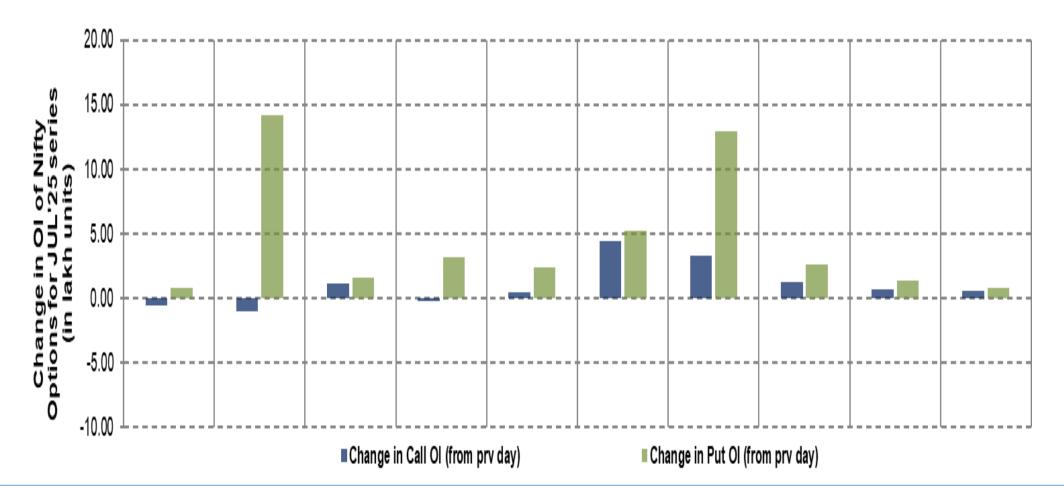






NIFTY OPTIONS





- Most Active Nifty Call with an addition of 0.44 million in Open Interests is Strike Price of 25400
- Most Active Nifty Put with a addition of 1.41 millions in Open Interests is Strike Price of 25000
- Maximum Open Interest an outstanding was 3.4 millions for Calls at Strike Price of 25000
- Maximum Open Interest an outstanding was 6.31 millions for puts at Strike Price of 25000

Disclaimer



The Information provided by SMS or in newsletter or in any document has been prepared by Shah Investor's Home Ltd (SIHL). The Information provided by SMS or in newsletter does not constitute an offer or solicitation for the purchase or sale of any financial instrument or as an official confirmation of any transaction. The information contained herein is from publicly available data or other sources believed to be reliable, but we do not represent that it is accurate or complete and it should not be relied on as such. SIHL or any of its affiliates/ group companies shall not be in any way responsible for any loss or damage that may arise to any person from any error in the information contained in this report or SMS. This Information provided by SMS, reports or in newsletter is provided for assistance only and is not intended to be and must not alone be taken as the basis for an investment decision. The user assumes the entire risk of any use made of this information. Each recipient of this Information provided by SMS, report or in newsletter should make such investigation as it deems necessary to arrive at an independent evaluation of an investment in the securities of companies referred to in this information provided by SMS, report or in newsletter (including the merits and risks involved), and should consult his own advisors to determine the merits and risks of such investment. The investment discussed or views expressed may not be suitable for all investors. This information is strictly confidential and is being furnished to you solely for your information.

The information should not be reproduced or redistributed or passed on directly or indirectly in any form to any other person or published, copied, in whole or in part, for any purpose. The information provided by report or SMS is not directed or intended for distribution to, or use by, any person or entity who is a citizen or resident of or located in any locality, state, country or other jurisdiction, where such distribution, publication, availability or use would be contrary to law, regulation or which would subject SIHL and affiliates/ group companies to any registration or licensing requirements within such jurisdiction. The distribution of this Information provided by SMS or in newsletter in certain jurisdictions may be restricted by law, and persons in whose possession this Information provided by SMS or in newsletter comes, should inform themselves about and observe, any such restrictions. The information given or Information provided by SMS, report or in newsletter is as of the date of the issue date of report or the date on which SMS provided and there can be no assurance that future results or events will be consistent with this information. This information is subject to change without any prior notice. SIHL reserves the right to make modifications and alterations to this statement as may be required from time to time. However, SIHL is under no obligation to update or keep the information current.

Nevertheless, SIHL is committed to providing independent and transparent recommendation to its client and would be happy to provide any information in response to specific client queries. Neither SIHL nor any of its affiliates, group companies, directors, employees, agents or representatives shall be liable for any damages whether direct, indirect, special or consequential including lost revenue or lost profits that may arise from or in connection with the use of the information. Past performance is not necessarily a guide to future performance. The disclosures of interest statements incorporated in the Information provided by SMS, report or in newsletter are provided solely to enhance the transparency and should not be treated as endorsement of the views expressed in the report. The analyst for this report certifies that all of the views expressed in this report accurately reflect his or her personal views about the subject company or companies and its or their securities, and no part of his or her compensation was, is or will be, directly or indirectly related to specific recommendations or views expressed in this report.